
WPA-F

GEFRAN

CONTACTLESS MAGNETOSTRICTIVE LINEAR POSITION TRANSDUCER (PROFINET IO OUTPUT)



Contactless linear position transducer with **HYPERWAVE** magnetostrictive technology. The absence of electrical contact on the cursor eliminates all wear and guarantees almost unlimited life.

High accuracy of the mesurement with reference to the non linearity, repeatability and hysteresis. High resistance to vibrations, mechanical shocks, wide working temperature range. High performance in terms of environmental IP protection and EMC immunity, for use in

Main characteristics

- Optimised mechanical structure
- Strokes from 50 to 4000mm
- Position and velocity measurement
- Quick mounting by steel brackets
- · Sliding or Floating magnetic cursor
- Resistance to vibrations (DIN IEC68T2/6 15g)
- Environmental protection IP67
- Working temperature: -40...+85°C
- Electromagnetic compatibility EMC 2014/30/EU
- Compliant to the directive RoHS 2011/65/EU
- Power supply 10...32 Vdc
- Profinet IO RT & IRT interface (ver. 2.3)





a harsh industrial environment.

With **PROFINET IO** process data and alarms are always transferred in **real time**.

WPA-F can be configured in $\bf RT$ (Real Time) and $\bf IRT$ (Isochronous Real Time).

Profinet IRT offers synchronous communication with a minimum cycle time of 250 $\mu s. \,$

TECHNICAL DATA

Model	50 to 4000mm						
Number of magnets	116 General Profile						
	1 Encoder Profile						
Measurements	Displacement/Velocity						
Measuring principle	Magnetostrictive						
Position read sampling time (typical), dependent on the stroke and the number of cursors	1ms typical						
Min. cycle Time	250 μs						
Shock test DIN IEC68T2-27	100g -11ms-single shock						
Vibration DIN IEC68T2-6	15g / 102000Hz						
Displacement speed	≤ 10m/s						
Max. acceleration	≤ 100 m/s ²						
Position data resolution (selectable)	0.5,1,2,5,10,20,50,100 μm						
Velocity data resolution (selectable)	steps/10ms, steps/100ms, steps/100ms, mm/s						
Cursor (see note)	Sliding cursor; Floating cursor						
Working temperature	-4085°C						
Storage temperature	-40100°C						
Coefficient of temperature	25 ppm FS/°C						
Environmental protection	IP67						

Note: For strokes > 2500m, use sliding or floating cursors at a maximum height of 4mm

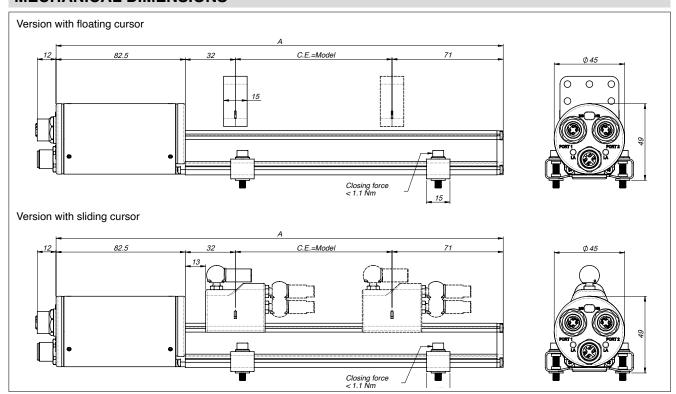
ELECTRICAL DATA

Interface	Profinet IO
Protocol	Profinet RT & IRT
Profile	General or Encoder V4.2
Data Transmission rate	100 MBit/s
Position data	32 bit signed (General Profile) 32 bit unsigned or 64 bit insigned (Encoder Profile V4.2)
Velocity data	32 bit signed (General Profile) 16 bit signed or 32 bit signed (Encoder Profile V4.2)
Connection	2x M12 F D-coded (Bus) 1x M12 M A-coded (Power Supply)
Nominal power supply	1032Vdc
Max. power ripple	1 Vpp
Max Power consumption	2 W
Electrical isolation	500 Vdc
Protection against polarity inversion	Yes (-30 Vdc)
Protection against overvoltage	Yes (36 Vdc)
EMC	EN 61326-1 EN 61326-2-3

CERTIFICATIONS

CE	
EAC	
cULus (pend	ing)

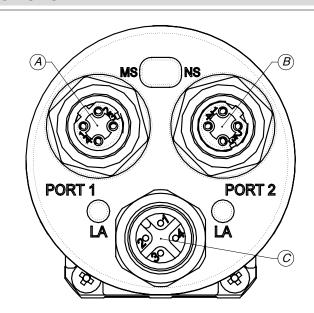
MECHANICAL DIMENSIONS



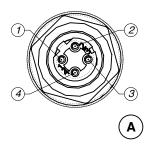
ELECTRICAL / MECHANICAL DATA

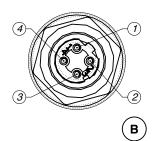
		50 75 100 130 150					350	360	400	450	500	550	600	650	12	200	1250	1300	1400	2250	2500	2750	3000	3250	3500	3750	4000
Model		175	175 200 225 250 300 700 750 800 850 900 950 1000 1100 1500 1750 2000																								
Sampling time	ms	0,5 1 1,5 2								3	3																
Electrical stroke	mm		Model																								
Independent linearity	± %/FS		Typical: \leq ± 0,01 % FS (min ± 0,060 mm) with sliding cursor max: \leq ± 0,02 % FS with floating cursor at a distance between 2 and 5 mm																								
Max. dimensions (A)	mm	Model + 185.5																									
Repeatability	mm		<0,01 (limited by the resolution of the output value)																								
Hysteresis	mm		<0,01 (limited by the resolution of the output value)																								

ELECTRICAL CONNECTIONS



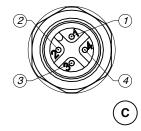
Port1 - Port 2 M12 4P Female D-coded connector connection





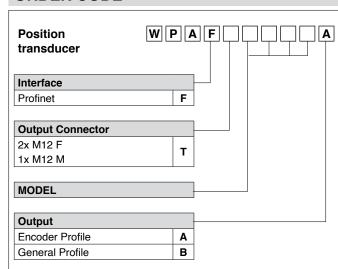
M12 Female 4 poles D coded connector (Port1 – Port 2)	Pinout
1	Tx+
2	Rx+
3	Тх-
4	Rx-


Power Supply M12 4P Male A-coded connector connection



M12 Male 4 poles A coded connector (Power Supply)	Pinout
1	V+
2	NC
3	0V
4	NC

ORDER CODE

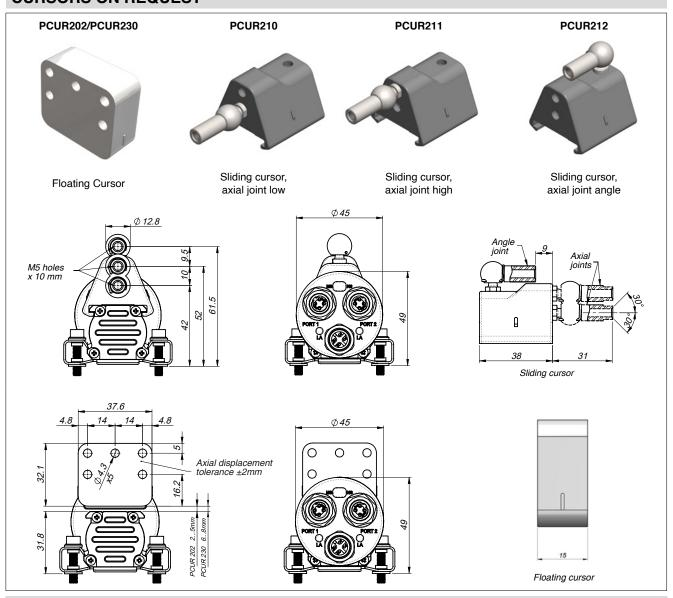




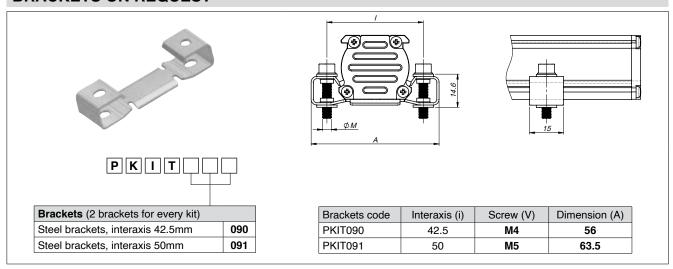
Es.: WPA-F-T- 0400-A 0-0-0-0-X-0-0-X-0-0-X-X

Transducer model WPA-F, Profinet output, encoder profile, 400 mm model

CURSORS ON REQUEST



BRACKETS ON REQUEST



CABLE and CONNECTORS (on request)

Connectors for power supply5 pin female connectorCON0315-pin female connector, 90° angleCON041

Cables for power supply

Straight cable 2m CAV011
Straight cable 5m CAV012
Straight cable 10m CAV013
Straight cable 15m CAV015
Cable 90° 2m CAV021
Cable 90° 5m CAV022
Cable 90° 10m CAV023

Cable 90° 15m CAV024/CAV280

Profinet connection connectors

Connector M12 Male 4 poles D-coded straight CON089

Profinet connection cables

Pre-wired cable 5m 2x M12 Male 4 poles D-coded straight
Pre-wired cable 5m M12 Male 4 poles D-coded straight RJ45 male straight
M12 F connector protection cap

CAV815

CAV816

TAP1001

Note: For further information (order codes, technical specifications, etc.) please contact Gefran or write to: info@gefran.com.

Electrical installation requirements and Conformity certificate are available on our web site: www.gefran.com **GEFRAN spa** reserved the right to make aesthetic or functional changes at any time and without notice.

