WRA-F

GEFRAN

CONTACTLESS MAGNETOSTRICTIVE LINEAR POSITION TRANSDUCER (PROFINET IO OUTPUT)



Contactless linear position transducer with HYPERWAVE magnetostrictive technology. The absence of electrical contact on the cursor eliminates all wear and guarantees almost unlimited life. High accuracy of the mesurement with reference to the non linearity, repeatability and hysteresis. High resistance to vibrations, mechanical shocks, wide working temperature range. High performance in terms of environmental IP protection and EMC immunity, for use in a harsh industrial environment.

Main characteristics

- · Optimized mechanical structure
- Strokes from 50 to 4000mm
- · Position and velocity measurement
- Rod, nipple, exagonal flange AISI 316
- Resistance to vibrations (DIN IEC68T2/6 15q)
- Environmental protection IP67
- Working temperature: -40...+85°C
- Electromagnetic compatibility EMC 2014/30/EU
- Compliant to the directive RoHS 2011/65/EU
- Power supply 10...32 Vdc
- Profinet IO RT & IRT interface (ver. 2.3)





linear position transducer with HYPERWAVE
ctive technology. The absence of electrical contact on
liminates all wear and guarantees almost unlimited life.
cy of the methement with technology to the non
cy of the methement with technology to the non
cy of the methement with technology to the non
cy of the methement with technology to the non
cy of the methement with technology to the non
cy of the methement with technology to the non
cy of the methement with technology to the non
cy of the methement with technology to the non
cy of the methement with technology to the non
cy of the methement with technology to the non
cy of the methement with technology to the non
cy of the methement with technology to the non
cy of the methement with technology to the non
cy of the methement with technology to the non
cy of the methement with technology to the non
cy of the methement with technology to the non
cy of the methement with technology to the non
cy of the methement with technology to the non
cy of the methement with technology to the non
cy of the methement with technology to the non
cy of the methement with technology to the non
cy of the methement with technology to the non
cy of the methement with technology to the non
cy of the methement with technology to the non
cy of the methement with technology to the non
cy of the methement with technology to the non
cy of the methement with technology to the non
cy of the methement with technology to the non
cy of the methement with technology to the noncy of the methem technology to the noncy of the methement with technology to the noncy of the methem technology to the noncy of the noncy of

Profinet IRT offers synchronous communication with a minimum cycle time of 250 $\mu s. \,$

TECHNICAL DATA

Model 50 to 4000mm Number of magnets 116 General Profile Measurements Displacement/Velocity Measuring principle Magnetostrictive Position read sampling time (typical), dependent on the stroke and the number of cursors 1ms typical Min. cycle time 250 μs Shock test DIN IEC68T2-27 100g -11ms-single shock Vibration DIN IEC68T2-6 15g / 102000Hz Displacement speed ≤ 10m/s Max. acceleration ≤ 100 m/s² Position data resolution (selectable) 0.5,1,2,5,10,20,50,100 μm Velocity data resolution steps/10ms, steps/100ms,
1 Encoder Profile Measurements Displacement/Velocity Measuring principle Magnetostrictive Position read sampling time (typical), dependent on the stroke and the number of cursors 1ms typical Min. cycle time 250 μs Shock test DIN IEC68T2-27 100g -11ms-single shock Vibration DIN IEC68T2-6 15g / 102000Hz Displacement speed ≤ 10m/s Max. acceleration ≤ 100 m/s² Position data resolution (selectable) 0.5,1,2,5,10,20,50,100 μm Velocity data resolution steps/10ms, steps/100ms,
Measurements Displacement/Velocity Measuring principle Magnetostrictive Position read sampling time (typical), dependent on the stroke and the number of cursors 1ms typical Min. cycle time 250 μs Shock test DIN IEC68T2-27 100g -11ms-single shock Vibration DIN IEC68T2-6 15g / 102000Hz Displacement speed ≤ 10m/s Max. acceleration ≤ 100 m/s² Position data resolution (selectable) 0.5,1,2,5,10,20,50,100 μm Velocity data resolution steps/10ms, steps/100ms,
Measuring principle Magnetostrictive Position read sampling time (typical), dependent on the stroke and the number of cursors 1ms typical Min. cycle time 250 μs Shock test DIN IEC68T2-27 100g -11ms-single shock Vibration DIN IEC68T2-6 15g / 102000Hz Displacement speed ≤ 10m/s Max. acceleration ≤ 100 m/s² Position data resolution (selectable) 0.5,1,2,5,10,20,50,100 μm Velocity data resolution steps/10ms, steps/100ms,
Position read sampling time (typical), dependent on the stroke and the number of cursors Min. cycle time Shock test DIN IEC68T2-27 Vibration DIN IEC68T2-6 Displacement speed Max. acceleration Position data resolution (selectable) Velocity data resolution Stroke and the number of cursors 1 ms typical 1 ms typica
(typical), dependent on the stroke and the number of cursors Min. cycle time Shock test DIN IEC68T2-27 Vibration DIN IEC68T2-6 Displacement speed Max. acceleration Position data resolution (selectable) Velocity data resolution the stroke and the number of cursors 250 μ s 100g -11ms-single shock 15g / 102000Hz 210m/s 4100 m/s² 0.5,1,2,5,10,20,50,100 μ m 310 steps/10ms, steps/100ms,
Shock test DIN IEC68T2-27 100g -11ms-single shock Vibration DIN IEC68T2-6 15g / 102000Hz Displacement speed ≤ 10m/s Max. acceleration ≤ 100 m/s² Position data resolution (selectable) 0.5,1,2,5,10,20,50,100 μm Velocity data resolution steps/10ms, steps/100ms,
Vibration DIN IEC68T2-6 15g / 102000Hz Displacement speed ≤ 10m/s Max. acceleration ≤ 100 m/s² Position data resolution (selectable) 0.5,1,2,5,10,20,50,100 μm Velocity data resolution steps/10ms, steps/100ms,
Displacement speed ≤ 10m/s Max. acceleration ≤ 100 m/s² Position data resolution (selectable) Velocity data resolution steps/10ms, steps/100ms,
Max. acceleration ≤ 100 m/s² Position data resolution (selectable) 0.5,1,2,5,10,20,50,100 μm Velocity data resolution steps/10ms, steps/100ms,
Position data resolution (selectable) O.5,1,2,5,10,20,50,100 μm Velocity data resolution steps/10ms, steps/10ms,
(selectable) Velocity data resolution steps/10ms, steps/100ms,
(selectable) steps/1000ms, mm/s
Cursor Floating cursor (see note)
Working temperature -4085°C
Storage temperature -40100°C
Coefficient of temperature 25 ppm FS/°C
Environmental protection IP67
Operative pressure 350 bar (peak max. 500bar)

Note: For multi-cursor versions, the cursors have to work under the same distance and temperature conditions

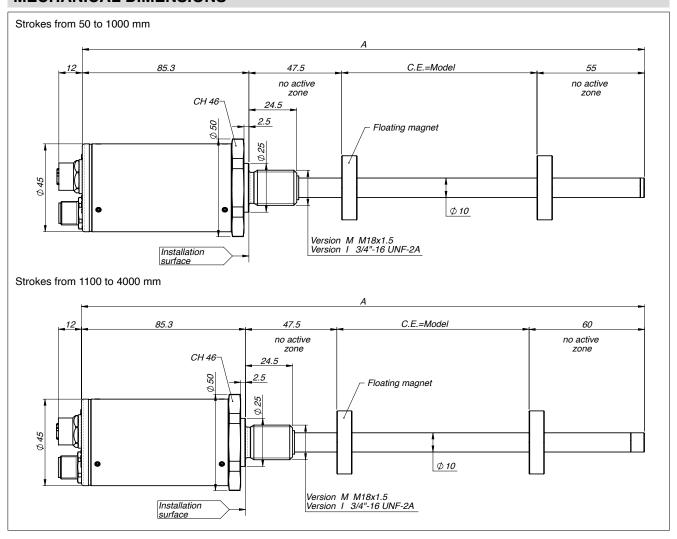
ELECTRICAL DATA

Interface	Profinet IO
Protocol	Profinet RT & IRT
Profile	Encoder V 4.2
Data Transmission rate	100 MBit/s
Position data	32 bit signed (General Profile) 32 bit unsigned or 64 bit insigned (Encoder Profile V4.2)
Velocity data	32 bit signed (General Profile) 16 bit signed or 32 bit signed (Encoder Profile V4.2)
Connection	2x M12 F D-coded (Bus) 1x M12 M A-coded (Power Supply)
Nominal power supply	1032Vdc
Max. power ripple	1 Vpp
Max Power consumption	2 W
Electrical isolation	500 Vdc
Protection against polarity inversion	Yes (-30 Vdc)
Protection against overvoltage	Yes (36 Vdc)
EMC	EN 61326-1 EN 61326-2-3

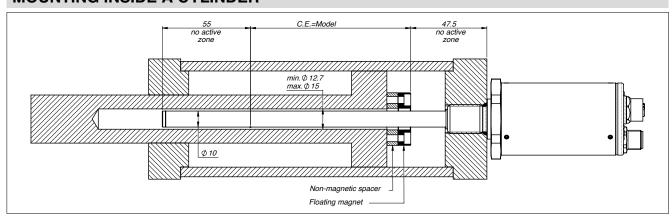
CERTIFICATIONS

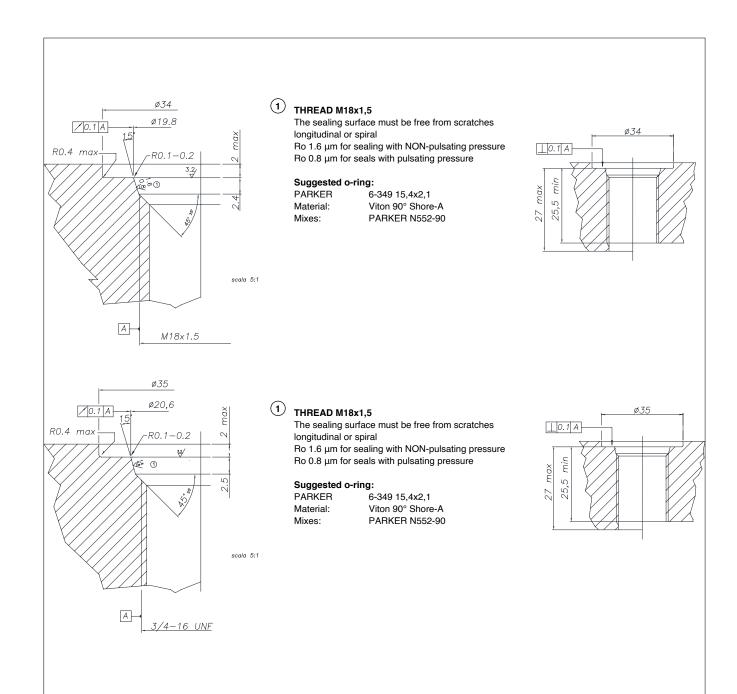
CE	
EAC	
cULus (pending)	

MECHANICAL DIMENSIONS



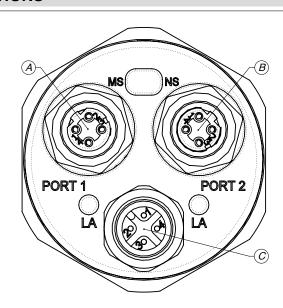
MOUNTING INSIDE A CYLINDER



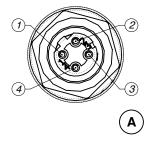


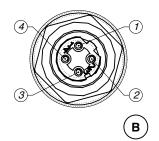
ELECTRICAL / MECHANICAL DATA																										
Model		50	75	100	130	150	350	360	400	450	500	550	600	650	1200	1250	1300	1400	2250	2500	2750	3000	3250	3500	3750	4000
		175	200	225	250	300	700	750	800	850	900	950	1000	1100	1500	1750	2000									
Sampling time	ms		0,5							1,5 2 3																
Max. dimensions (A)	mm		Model + 187,8 Model + 192,8																							
Electrical stroke	mm		Model																							
Independent linearity	± %/FS		≤ ± 0,01% FS (min ± 0,060 mm)																							
Repeatability	mm		< 0,01																							
Hysteresis	mm		< 0,01																							

ELECTRICAL CONNECTIONS



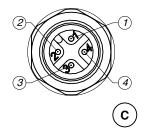
Port1 - Port 2 M12 4P Female D-coded connector connection





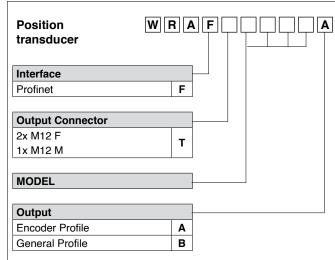
M12 Female 4 poles D coded connector (Port1 – Port 2)	Pinout
1	Tx+
2	Rx+
3	Tx-
4	Rx-

Power Supply M12 4P Male A-coded connector connection



M12 Male 4 poles A coded connector (Power Supply)	Pinout
1	V+
2	NC
3	0V
4	NC

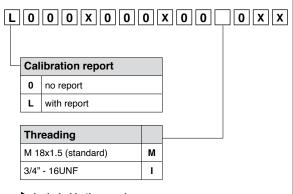
ORDER CODE



▶ Magnetic cursors must be ordered separately

Es.: WRA-F-T- 0400-A 0-0-0-0-X-0-0-X-0-0-XX

Transducer model WRA-F, Profinet output, encoder profile, 400 mm model



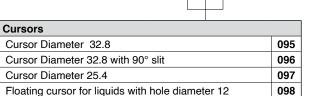
Included in the supply

- Series WR position transducer
- OR 15.4 x 2.1 thread M18 x 1.5
- OR 16.36 x 2.21 thread 3/4" -16 UNF

cod: GUA064

cod: GUA065

FLOATING CURSOR



PCUR

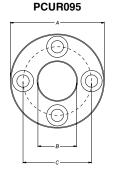
The **PCUR095** is supplied with: The **PCUR096** is supplied with:

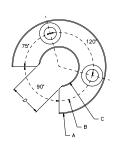
N° 8 Brass nuts M4 N° 8 Brass washers D4 N° 4 Brass screws M4x25

N° 4 Brass nuts M4 N° 4 Brass washers D4 N° 2 Brass screws M4x25

Dimensions	Α	В	С	D	Thickness
PCUR095	20.0	10 F	00.0	-	
PCUR096	32.8	13.5	23.9	11	7.9
PCUR097	25.4	13.5		-	

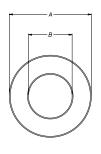
Model		PCUR098
Length A	mm	52.4
Diameter B (hole)	mm	12
Diameter C	mm	44
Material		AISI 316

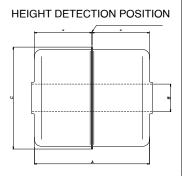




PCUR096

PCUR097





Nota: PCUR098 is supplied with kit PKIT036 for floating cursor for liquids.

CABLE and CONNECTORS (on request)

Co	on	nec	ctors	for	power	suppl	У

CON031 5 pin female connector 5-pin female connector, 90° angle **CON041**

Cables for power supply

Straight cable 2m **CAV011** Straight cable 5m **CAV012 CAV013** Straight cable 10m Straight cable 15m **CAV015** Cable 90° 2m **CAV021** Cable 90° 5m **CAV022** Cable 90° 10m **CAV023**

CAV024/CAV280 Cable 90° 15m

Profinet connection connectors

CON089 Connector M12 Male 4 poles D-coded straight

Profinet connection cables

CAV815 Pre-wired cable 5m 2x M12 Male 4 poles D-coded straight **CAV816** Pre-wired cable 5m M12 Male 4 poles D-coded straight RJ45 male straight M12 F connector protection cap **TAP1001**

Note: For further information (order codes, technical specifications, etc.) please contact Gefran or write to: info@gefran.com.

Electrical installation requirements and Conformity certificate are available on our web site: www.gefran.com GEFRAN spa reserved the right to make aesthetic or functional changes at any time and without notice.



GEFRAN spa via Sebina, 74 25050 PROVAGLIO D'ISEO (BS) - ITALIA ph. 0309888.1 - fax. 0309839063 http://www.gefran.com